

1521 Main Street Niagara Falls, NY 14305 716.285.9681

> **County Population:** 214,928

Population for whom poverty status is determined:

Overall

210.819

Population Under 18 43.960

Population 25 & Over

148,442

Population over 65 34,229

Living In Poverty

Individuals

13.7% 28,798

Children (Under 18)

20.2% 8,864

Adults 25+

10.7% 15,847

Senior Citizens 65+

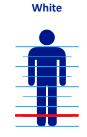
9.1% 3,124

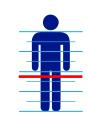
Niagara County

Niagara Community Action Program, Inc.

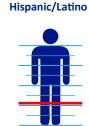
www.niagaracap.org

Race & **Poverty**





African American



11.0% (20,459)

39.7% (6,029)

23.5% (1,144)

Education & Poverty

Adult Population 25+ - 148,442



Educational Attainment

No Degree

9.6% (14,201) Total

24.7% (3,505) **Living in Poverty** **High School**

34.4% (51,130) Total

11.6% (5,956) **Living in Poverty** Associate

32.2% (47,757) Total

10.0% (4,768) **Living in Poverty** **Bachelors or Higher**

23.8% (35,354) Total

4.6% (1,618) **Living in Poverty**



Employment & Poverty

Unemployment Rate December 2014

Median Income

\$35,076

Living Wage for 1 Adult, 1 Child Household

\$19.99

Median Income w/High School Diploma \$29,078

> **Hourly Wage for** FMR, 2 BR **Apartment**

\$13.65

Health



Unemployed 29.5%

Free/Reduced **Lunch Program**

Gender & Poverty

High School Diploma

Median Income \$35,604



Median Income \$23,042

US Poverty Rate: 15.9% • NYS Poverty Rate: 15.9%

Of Those Families with **Female Heads of Household**

43.2%

and Children Present

Live in Poverty